

400CNQ SERIES

Technical Data Data Sheet N1223, Rev. D

RoHS 🧭

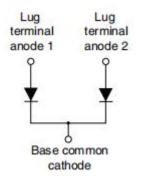
400CNQ035/400CNQ040/400CNQ045 SCHOTTKY RECTIFIER



Features

- 150°C T_J operation
- Center tap module
- High purity, high temperature epoxy encapsulation for
- enhanced mechanical strength and moisture resistance
- Low forward voltage drop
- High frequency operation
- Guard ring for enhanced ruggedness and long term reliability
- Base plate: Nickel plated; Terminals: Nickel plated
- The terminal hardware is supplied with the module.
- The mounting hardware is not supplied. Recommended is the use of 1/4-20 or M6 screws with spring washer.
- This is a Pb Free Device
- All SMC parts are traceable to the wafer lot
- Additional testing can be offered upon request

Circuit Diagram



Applications

- High current switching power supply
- Plating power supply
- Free-Wheeling diodes
- Reverse battery protection
- Converters
- UPS System
- Welding

Maximum Ratings(limiting values, at 25 °C unless otherwise specified)

Characteristics	Symbol	Condition		Max.	Units
Peak Repetitive Reverse Voltage	V _{RRM}	-	35	400CNQ035	
Working Peak Reverse Voltage	VRWM		40	400CNQ040	V
DC Blocking Voltage	VR		45	400CNQ045	
Average Rectified Forward Current	IF(AV)	50% duty cycle $@T_c = 104^{\circ}C$,	200(Per Leg)		A
Average Rectified Forward Current		rectangular wave form	400(Per Device)		
Peak One Cycle Non-Repetitive	1-014	8.3 ms, half Sine pulse	4080		Α
Surge Current (Per Leg)	IFSM		4080		A
Non-Repetitive Avalanche	EAS	,s TJ=25℃,I _{AS} =40A,L=0.22mH 180		180	mJ
Energy(Peg Leg)	LAS		188		
Repetitive Avalanche Current		Current decaying linearly to zero			
(Peg Leg)	I _{AR}	in 1 µsec Frequency limited by		40	A
		T_J max. V_A =1.5 \times V_R typical			

• China - Germany - Korea - Singapore - United States •

http://www.smc-diodes.com - sales@ smc-diodes.com •



Technical Data Data Sheet N1223, Rev. D

400CNQ SERIES

RoHS 🕑

Electrical Characteristics:

Characteristics	Symbol	Condition	Тур.	Max.	Units
Forward Voltage Drop(Per Leg)*	V _{F1}	@ 200A, Pulse, T _J = 25 °C @ 400A, Pulse, T _J = 25 °C	0.57 0.69	0.65 0.73	V
	V _{F2}	@ 200A, Pulse, T _J = 125 °C @ 400A, Pulse, T _J = 125 °C	0.51 0.64	0.55 0.68	V
Reverse Current(Per Leg)*	I _{R1}	$@V_R = rated V_{R, T_J} = 25 \circ C$	0.6	20	mA
	I _{R2}	$@V_R = rated V_{R,} T_J = 125 \ ^{\circ}C$	132	800	mA
Junction Capacitance(Per leg)	Ст	@V _R = 5V, T _C = 25 °C f _{SIG} = 1MHz	8670	10300	pF
Voltage Rate of Change	dv/dt	-	-	10,000	V/μs

* Pulse width < 300 μs, duty cycle < 2%

Thermal-Mechanical Specifications:

Characteristics	Symbol	Condition	Specification		Units
Junction Temperature	TJ	-	-55 to +150		°C
Storage Temperature	T _{stg}	-	-55 to +150		°C
Typical Thermal Resistance Junction to Case(Per leg)	R _{0JC}	DC operation	0.40		°C/W
Typical Thermal Resistance Junction to Case(Per package)	$R_{ ext{ heta}JC}$	DC operation	0.20		°C/W
Typical Thermal Resistance, case to Heat Sink	$R_{ hetacs}$	Mounting surface, smooth and greased	0.08		°C/W
Mounting Torque	т	-	Mounting Torque	3.84(min) 4.80(max)	Nm
Mounting Torque	Тм	-	Terminal Torque	2.35(min) 3.43(max)	INITI
Approximate Weight	wt	-		g	
Case Style	PRM4 Non-Isolated				

• http://www.smc-diodes.com - sales@ smc-diodes.com •

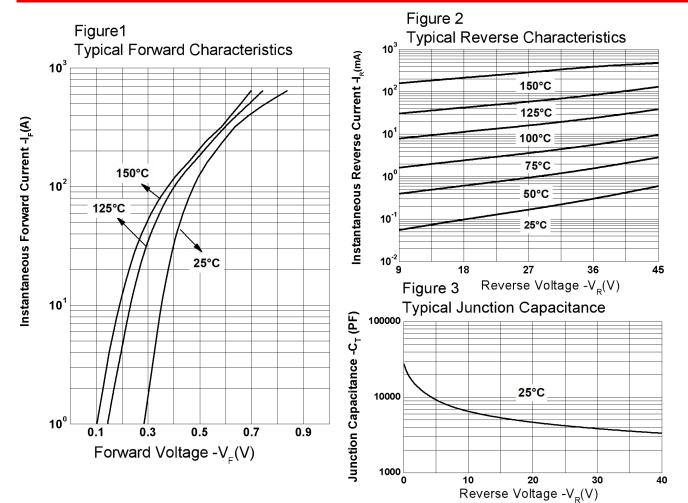
400CNQ SERIES



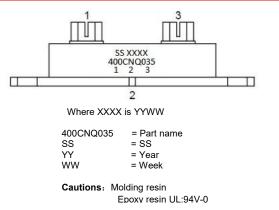
Technical Data Data Sheet N1223, Rev. D



Ratings and Characteristics Curves



Marking Diagram



Ordering Information

Device	Package	Shipping	
400 CNQ SERIES	PRM4(Non- Isolated) (Pb-Free)	9 pcs/box	

- China Germany Korea Singapore United States •
- http://www.smc-diodes.com sales@ smc-diodes.com -

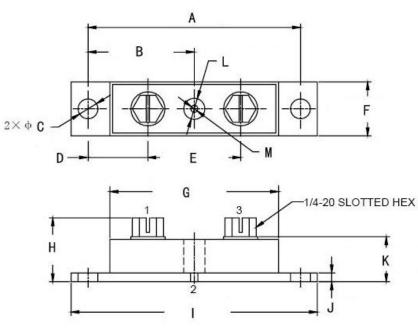


400CNQ SERIES

Technical Data Data Sheet N1223, Rev. D

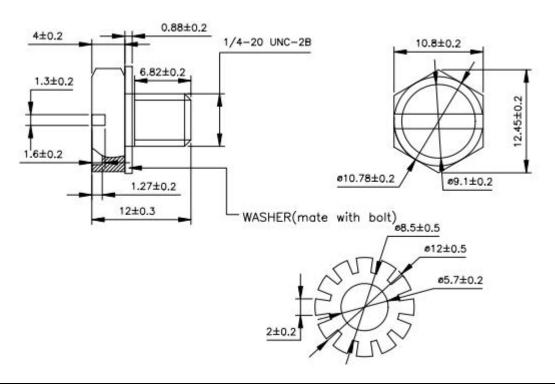


Mechanical Dimensions PRM4 Non-Isolated(Millimeters/Inches)



SYMBOL	Millimeters		Inches		
STNDUL	Min.	Max.	Min.	Max.	
A	78.74	81.28	3.100	3.200	
В	37.47	42.55	1.475	1.675	
С	6.89	7.69	0.271	0.303	
D	19.51	24.59	0.768	0.968	
E	33.02	38.10	1.300	1.500	
F	17.78	20.32	0.700	0.800	
G	60.96	64.77	2.400	2.550	
Н	17.26	23.25	0.680	0.915	
I	90.17	92.71	3.550	3.650	
J	3.02	3.68	0.119	0.145	
К	14.30	16.15	0.563	0.636	
L	9.27	10.79	0.365	0.425	
М	4.37	5.28	0.172	0.208	

1/4-20 screws (Millimeters)



• http://www.smc-diodes.com - sales@ smc-diodes.com •



Technical Data Data Sheet N1223, Rev. D

400CNQ SERIES



DISCLAIMER:

1- The information given herein, including the specifications and dimensions, is subject to change without prior notice to improve product characteristics. Before ordering, purchasers are advised to contact the SMC Diode Solutions sales department for the latest version of the datasheet(s).

2- In cases where extremely high reliability is required (such as use in nuclear power control, aerospace and aviation, traffic equipment, medical equipment, and safety equipment), safety should be ensured by using semiconductor devices that feature assured safety or by means of users' fail-safe precautions or other arrangement.

3- In no event shall SMC Diode Solutions be liable for any damages that may result from an accident or any other cause during operation of the user's units according to the datasheet(s). SMC Diode Solution assumes no responsibility for any intellectual property claims or any other problems that may result from applications of information, products or circuits described in the datasheets.
 4- In no event shall SMC Diode Solutions be liable for any failure in a semiconductor device or any secondary damage resulting from use

at a value exceeding the absolute maximum rating.

5- No license is granted by the datasheet(s) under any patents or other rights of any third party or SMC Diode Solutions.
6- The datasheet(s) may not be reproduced or duplicated, in any form, in whole or part, without the expressed written permission of SMC Diode Solutions.

7- The products (technologies) described in the datasheet(s) are not to be provided to any party whose purpose in their application will hinder maintenance of international peace and safety nor are they to be applied to that purpose by their direct purchasers or any third party. When exporting these products (technologies), the necessary procedures are to be taken in accordance with related laws and regulations..

http://www.smc-diodes.com - sales@ smc-diodes.com •